

Daily Derivatives & Market Report

CONTENTS

Page No.	Particulars
2	Market Summary
3	Nifty Futures – Derivatives Snap
4	Bank Nifty Futures – Derivatives Snap
5	Activity in Nifty Options
6	What do Nifty Technical suggest
7	Derivative Analysis
8	Disclaimer

Index Trend Analysis

Pivot(Daily)	Close	S2	S1	Pivot	R1	R2	Daily	Weekly	Monthly
Nifty	10694	10561	10627	10666	10732	10771	Neutral	Neutral	Neutral
Sensex	35673	35242	35458	35594	35809	35946	Neutral	Neutral	Neutral
Nifty Futures	10747	10600	10673	10711	10784	10822	Neutral	Neutral	Neutral
Bank Nifty	26594	26094	26344	26502	26752	26910	Buy	Neutral	Neutral
CNX IT	14663	14370	14517	14608	14755	14846	Neutral	Buy	Buy
CNX Midcap	17055	16813	16934	17050	17171	17288	Sell	Sell	Neutral
CNX Small Cap	6057	5974	6015	6058	6099	6142	Sell	Sell	Neutral



Market Summary

Domestic Indices	Close	Points	% Chg
SENSEX	35673.3	361.1	1.0
NIFTY	10693.7	92.6	0.9
MIDCAP	14717.5	33.3	0.2
SMLCAP	14104.7	-38.7	-0.3
BSEFMC	11460.8	93.3	0.8
AUTO	19980.6	156.4	0.8
POWER	1899.1	-1.9	-0.1
REALTY	1784.7	8.7	0.5
BSE IT	14407.4	46.4	0.3
BANKEX	29660.9	485.2	1.7
OILGAS	12968.0	-85.3	-0.7
METAL	11478.8	-60.5	-0.5

Currency Futures	Close	Pre. Pts	% Chg
27-Dec-18 EUR-INR	80.79	80.64	0.19
27-Dec-18 USD-INR	70.92	71.02	-0.13
27-Dec-18 GBP-INR	90.57	90.54	0.04
27-Dec-18 JPY-INR	63.01	63.09	-0.14

Advance/ Decline	Adv	Dec	Un Ch.
NSE	765	996	107
BSE	1079	1499	146

FII/DII Capital Mkt*	Buy	Sell	Net
FII	3651	4469	(817)
DII	3046	2803	243

*NOTE: - FII AND DII data figure is provisional

Market Commentary

Indian equity benchmarks got a breather on the last trading day of the week, with Sensex and Nifty showing a smart recovery of 1.02% and 0.87%, respectively. The markets made a firm start, aided by the Reserve Bank of India's (RBI) deputy governor Viral Acharya's statement that the RBI will continue to inject liquidity into the banking system through open market operation (OMO) purchases till the end of this fiscal. In the current financial year, the central bank has conducted OMO purchases to the tune of Rs 1.36 trillion, with over Rs 1 trillion of the infusion in the last three months. Traders took encouragement with a private report stating that in the next 16 years, India will dominate the list of fastest growing cities in the world. Domestic sentiments also got boost with another private report that the investment of \$100 billion in the Indian telecom industry as envisioned in the National Digital Communications Policy 2018 (NDCP) would result in an increase of \$1.21 trillion in India's Gross Domestic Product (GDP) on a cumulative basis.

In the last leg of the trade, the key indices added gains to end the session near intraday high points, tracking firm global cues. Traders were optimistic with a report that the RBI is likely to cut key interest rates by 25 basis points either at the upcoming policy review in February or the one after that in April. Adding more comfort, the Cabinet raised the government's contribution to National Pension Scheme (NPS) to 14% of basic salary from the current 10%.

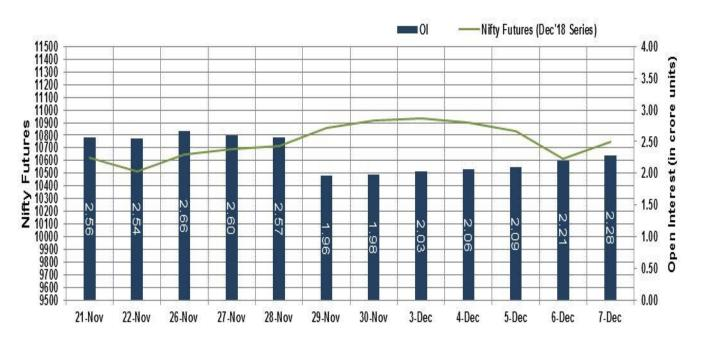
Market Turnover & FII Derivative Data

Market TO	Current	Previous	Net%
BSE CASH	2524	2599	(3)
NSE CASH	31646	30379	4
NSE FO	429275	1878740	(77)

FII Derivatives	Buy	Sell	Net
Ind. Futures	3290	2673	617
Ind. Options	52056	52284	(228)
Stk. Futures	13346	12491	855
Stk. Options	7136	7129	7



Nifty Futures

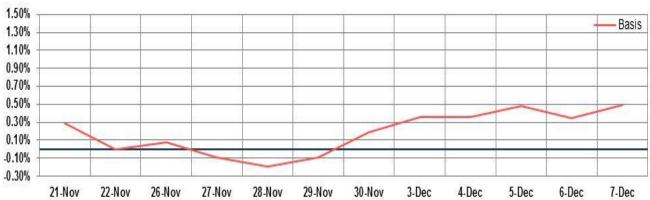






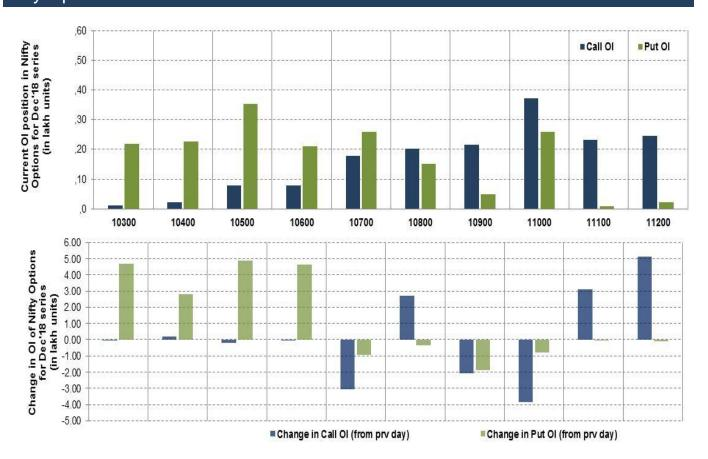
Bank Nifty Futures







Nifty Options



Note – Change in OI of Nifty Options refers to change from previous trading day Source-NSE, SIHL Derivatives Research (Institutional Equities)

- → Among Nifty calls 11,000 SP from the Dec month expiry was the most active call with a reduction of 0.38 million in open interest.
- → Among Nifty puts, 10,500 SP from the Dec month expiry was the most active put with an addition of 0.48 million open interests.
- \rightarrow The maximum OI outstanding for Calls was at 11,000 SP (3.71mn) and that for Puts was at 10,500 SP (3.54mn)



Nifty Technical & Indices Levels



Nifty Cash prices have settled at 10693.70 up by 0.87 percent from the previous close. On the upper side it has resistance of 10800 and 10850 levels, while lower side it has support of 10600 and 10550 levels. Intraday traders should be cautious and take position accordingly.



Fresh Longs ↑ Open Interest ↑ Pr							
Script	Prev. OI	Cur. OI	% Chg. OI	LTP	Price % Chg		
MUTHOOTFIN	2,371,500	3,654,000	54.08	465.30	11.77		
KOTAKBANK	10,913,600	11,887,200	8.92	1285.60	8.38		
MRPL	3,456,000	3,717,000	7.55	71.55	0.28		
HDFCBANK	11,811,750	12,667,750	7.25	2113.00	0.49		
Short-Covering ↓ Open Interest	Price						
Script	Prev. OI	Cur. OI	% Chg. OI	LTP	Price % Chg		
KTKBANK	14,562,000	13,855,500	-4.85	103.20	0.19		
AMARAJABAT	1,513,400	1,424,500	-5.87	705.90	0.18		
ICICIPRULI	3,640,000	3,417,700	-6.11	314.75	2.03		
DCBBANK	4,675,500	4,342,500	-7.12	154.65	2.05		
Fresh Shorts ↑ Open Interest ↓ P	Fresh Shorts ↑ Open Interest Price						
Script	Prev. OI	Cur. OI	% Chg. OI	LTP	Price % Chg		
HCLTECH	8,579,200	9,788,100	14.09	965.70	-5.00		
OIL	11,821,720	12,858,420	8.77	178.35	-0.94		
IGL	4,790,500	5,128,750	7.06	249.80	-1.52		
PFC	46,764,000	49,458,000	5.76	89.45	-0.56		
Long Unwinding ◆ Open Interest	→ Price						
Script	Prev. OI	Cur. OI	% Chg. OI	LTP	Price % Chg		
RCOM	76,020,000	73,220,000	-3.68	15.80	-3.66		
IRB	8,537,500	8,150,000	-4.54	144.00	-0.79		
TORNTPHARM	349,500	333,500	-4.58	1694.05	-0.15		
ORIENTBANK	11,406,000	10,794,000	-5.37	82.60	-2.19		



Disclaimer:

The Information provided by SMS or in newsletter or in any document has been prepared by Shah Investor's Home Ltd (SIHL). The Information provided by SMS or in newsletter does not constitute an offer or solicitation for the purchase or sale of any financial instrument or as an official confirmation of any transaction. The information contained herein is from publicly available data or other sources believed to be reliable, but we do not represent that it is accurate or complete and it should not be relied on as such. SIHL or any of its affiliates/ group companies shall not be in any way responsible for any loss or damage that may arise to any person from any inadvertent error in the information contained in this report or SMS. This Information provided by SMS, reports or in newsletter is provided for assistance only and is not intended to be and must not alone be taken as the basis for an investment decision. The user assumes the entire risk of any use made of this information. Each recipient of this Information provided by SMS, report or in newsletter should make such investigation as it deems necessary to arrive at an independent evaluation of an investment in the securities of companies referred to in this information provided by SMS, report or in newsletter (including the merits and risks involved), and should consult his own advisors to determine the merits and risks of such investment. The investment discussed or views expressed may not be suitable for all investors. This information is strictly confidential and is being furnished to you solely for your information.

The information should not be reproduced or redistributed or passed on directly or indirectly in any form to any other person or published, copied, in whole or in part, for any purpose. The information provided by report or SMS is not directed or intended for distribution to, or use by, any person or entity who is a citizen or resident of or located in any locality, state, country or other jurisdiction, where such distribution, publication, availability or use would be contrary to law, regulation or which would subject SIHL and affiliates/ group companies to any registration or licensing requirements within such jurisdiction. The distribution of this Information provided by SMS or in newsletter in certain jurisdictions may be restricted by law, and persons in whose possession this Information provided by SMS or in newsletter comes, should inform themselves about and observe, any such restrictions. The information given or Information provided by SMS, report or in newsletter is as of the date of the issue date of report or the date on which SMS provided and there can be no assurance that future results or events will be consistent with this information. This information is subject to change without any prior notice. SIHL reserves the right to make modifications and alterations to this statement as may be required from time to time. However, SIHL is under no obligation to update or keep the information current.

Nevertheless, SIHL is committed to providing independent and transparent recommendation to its client and would be happy to provide any information in response to specific client queries. Neither SIHL nor any of its affiliates, group companies, directors, employees, agents or representatives shall be liable for any damages whether direct, indirect, special or consequential including lost revenue or lost profits that may arise from or in connection with the use of the information. Past performance is not necessarily a guide to future performance. The disclosures of interest statements incorporated in the Information provided by SMS, report or in newsletter are provided solely to enhance the transparency and should not be treated as endorsement of the views expressed in the report. The analyst for this report certifies that all of the views expressed in this report accurately reflect his or her personal views about the subject company or companies and its or their securities, and no part of his or her compensation was, is or will be, directly or indirectly related to specific recommendations or views expressed in this report.

About Us:

Shah Investor's Home Ltd (SIHL) is an ISO 9001:2008 Certified financial Services Company established in 1994 at Ahmadabad, Gujarat. Customer satisfaction is guaranteed through our diversified product portfolio, professional management and customer first attitude. SIHL was the first broking house in Gujarat with membership in National Securities Depository Ltd (NSDL) and was the first broking name providing services in NSE F&O in Ahmedabad. Today, SIHL ranks among the top most players in Gujarat in retail stock broking area with 45 branches, 350 franchisee across India and providing service to more than 1.25.000 clients.